



Unity Entrance Lock

Combining high security with cutting edge technology, the Yale Unity Entrance Lock is a high quality security solution for the contemporary home.

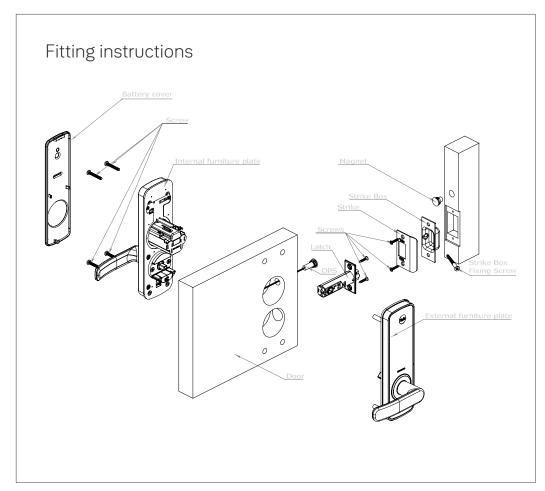
With a simplistic, modern and secure design, the Yale Unity Digital Entrance Lock opens the door to a new range of digital opportunities. With the integration of the Yale Access platform, you can lock and unlock your door, grant access to others and keep track of visitor access, all via your smartphone. Enjoy peace of mind, protected by a Yale Lock with 180 years of security expertise built in.

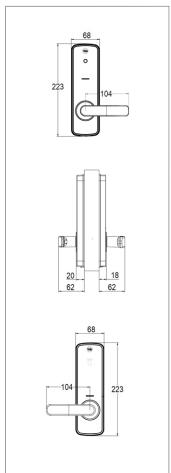
Features:

- Digital Deadlocking
- Lock Alert
- Total Control via App
- Auto-Unlock
- Tailor User Access
- Key Free
- Yale Connect Wi-Fi Bridge*
- Yale Smart Keypad*
- Key Tags
- Retrofits to common residential door preparations
- Smart Home Automation
 Monitor access, lock and unlock your door from anywhere
 when you upgrade with the Yale Connect Wi-Fi bridge.

*Yale Connect Wi-Fi bridge and Yale Smart Keypad sold separately.

Product Code: YUR/DEL/1/SIL





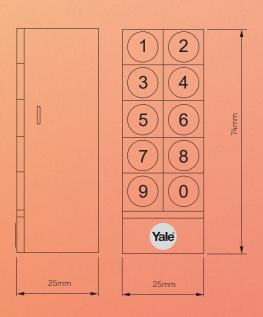


Specifications:

Power	4 x AA Alkaline batteries
Battery Life on lock	Approximately 12 months
RFID	MiFare (2 x contactless key cards)
Finish	Silver powdercoat with black nylon
Backset	60-70mm backset (70mm latch sold separately)
Lock Type	530 Latch
Door Thickness	35-60mm
Volume Settings	Mute, Low, High
Low Battery Warning	20%
Phone Requirement	iOS (11 or higher) or Android (8 or higher) smartphones
Compliance	RCM
IP Rating	IP54







Smart Keypad

Features:

- Compatible with Yale Unity Entrance Lock
- Connects to your Yale Access app to tell you who comes and goes
- 220 PIN codes
- One touch locking
- Hassle free installation. No hard wiring

Product Code: 05/301000/BL

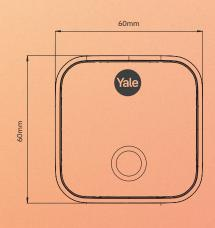
Specifications:

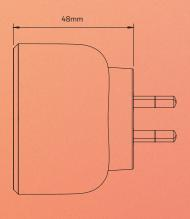
Compliance	CE: European Electric Compliant RCM: Australian Electrical Regulatory Compliant
Communication	Bluetooth V4.2
Dimensions	73.6h x 25w x 25d mm
Power	2 x AAA alkaline batteries
Battery Life	Estimated 3 months
Operating Temperature	-17-50c
Operating Humidity	0-90%
Finish	Black nylon plastic
Number of key codes	220 PIN codes
Phone requirement	iOS (11 or greater) orAndroid (8 or higher) smartphones











Connect Wi-Fi Bridge

Yale Connect Wi-Fi Bridge allows you to access your lock from wherever you are. Allowing you to lock and unlock, change PIN codes and lock settings remotely. Giving you total control over your lock, via the Yale Access app, you are able to lock and unlock your door, grant access to others and keep track of visitor access. Integrating the bridge into your home automation system, users have the ability to create scenes such as turn your lights on when your door unlocks.

The Yale Connect Wi-Fi Bridge enables voice assistant and 'Works with' ability, integrating into your Google, Samsung or Alexa smart home devices.

Features:

- Compatible with Yale Unity Entrance Lock
- Remote operation of your lock
- Enables smart home connectivity with Google Home, Amazon Alexa, Samsung SmartThings

Product Code: YAL-AC02-ANZ

Specifications:

Compliance	CE: European Electric Compliant RCM: Australian Electrical Regulatory Compliant
Communication	Wifi & Bluetooth V4.2
Dimensions	60h x 60w x 48d mm
Power	l plug
Operating Temperature	0-40c
Operating Humidity	10-85%
Power consumption	100-240V
Finish	White nylon plastic
Phone requirement	iOS (11 or greater) orAndroid (8 or higher) smartphones







