Plate Door Furniture 200 Series Artefact Square Corner Plates

The 200 Series Door Furniture is 162mm square with square corners. Concealed fixed plates have studs with internal threads located in each corner, visible fixed plates have corresponding countersunk holes and are fixed back to back through the door.

Application

Designed for use with Lockwood 3570 Series Mortice Locks; Latches and Push and Pull doors.

Features and Specifications

Dimensions

162 x 162 x 3mm – aluminium 162 x 162 x 2mm – stainless steel and brass

Materials

Aluminium, brass and stainless steel

Door Thickness

35 to 45mm standard. For doors 45 to 55mm thick, specify long fixing screws SP2000-208.

Note: When using flush pulls back to back the minimum door thickness is 40mm.

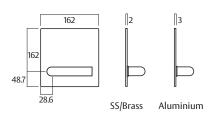
Finishes

Standard

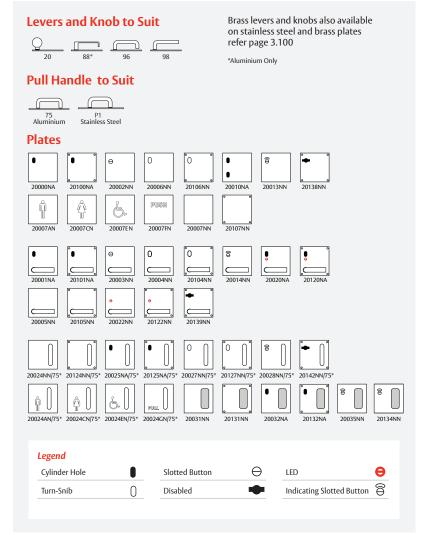
Natural Anodised Aluminium NT Satin Stainless Steel SS

Non Standard

Polished Stainless Steel PS
Powdercoat PC
Marine Grade MG
Polished Brass PB















Door Furniture and General Hardware

Plate Door Furniture 202 Series Artefact 10mm Radius Corner Plates



The 202 Series Door Furniture is 162mm square with 10mm radius corners. Concealed fixed plates have studs with internal threads located in each corner, visible fixed plates have corresponding countersunk holes and are fixed back to back through the door.

Application

Designed for use with Lockwood 3570 Series Mortice Locks; Latches and Push and Pull doors.

Features and Specifications

Dimensions

162 x 162 x 3mm – aluminium 162 x 162 x 2mm – stainless steel and brass

Materials

Aluminium, stainless steel and brass.

Door Thickness

35 to 45mm standard. For doors 45 to 55mm thick, specify long fixing screws SP2000-208.

Note: When using flush pulls back to back the minimum door thickness is 40mm.

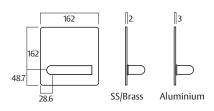
Finishes

Standard

Natural Anodised Aluminium NT Stainless Steel SS

Non Standard

Polished Stainless Steel PS
Powdercoat PC
Marine Grade MG
Polished Brass PB
















Plate Door Furniture 200/202 Series Artefact Ordering Procedure

Ordering Procedure

Sample part number 20001NA/96LSS is made up of several sections. Choose your product by selecting an option from each section.

For example:

200 Series

Plate Type	Plate Function
200	01
Plate Type	
Exterior Plate (10 – Square Corner	
Interior Plate (16 – Square Corners	52 x 162) 5 201
Exterior Plate (10 - Radius Corners	
Interior Plate (16 – Radius Corner	52 x 162) s 203

N	Α	
Plate Function		
Plain Plate	07	,
Pull Handle Only	24	ļ
Plate Function	- Handed	
Cylinder Only	00)
Cylinder & Lever	01	
Emergency Turn (Only 02)
Emergency Turn 8	& Lever 03	3
Turn Knob & Leve		ļ
Lever Only	05	5
Turn Knob Only	06	5
Cylinder & Fixed I	Lever 08	3
Fixed Lever Only	09)
Dual Cylinder	10)
Privacy Indicator Emergency Turn (Only 13	3
Privacy Indicator Emergency Turn 8	& Lever 14	1
Privacy Indicator Turn Knob Only	15	
Privacy Indicator Turn Knob & Leve	er 16	õ
Cylinder, Lever &	LED 20)
Cylinder, Fixed Le	ver & LED 21	
Lever & LED	22	2
Cylinder & LED	23	3
Pull Handle & Cyl	inder 25	5
Pull Handle & Emergency Turn	26	5
Pull Handle & Tur	n Knob 27	7
Pull Handle & Priv Indicator Emerge		3
Pull Handle & Priv Indicator Turn Kn)
Pull Handle & Dua	al Cylinder 30)
Flush Pull Only	31	
Flush Pull & Cylin		2
Flush Pull & Emerg		
Flush Pull & Turn		1
Flush Pull & Priva Indicator Emerge	ncy Turn 35	5
Flush Pull & Priva Indicator Turn Kn	ob 36	_
Flush Pull & Dual		
Disabled Turn On	-	_
Disabled Turn & L	ever 39)

graving	Cylinder Shape	L P
N	Α	

Plate Function	
Plain Plate	07
Pull Handle Only	24
Plate Function - Hande	d
Cylinder Only	00
Cylinder & Lever	01
Emergency Turn Only	02
Emergency Turn & Lever	03
Turn Knob & Lever	04
Lever Only	05
Turn Knob Only	06
Cylinder & Fixed Lever	08
Fixed Lever Only	09
Dual Cylinder	10
Privacy Indicator Emergency Turn Only	13
Privacy Indicator Emergency Turn & Lever	14
Privacy Indicator Turn Knob Only	15
Privacy Indicator Turn Knob & Lever	16
Cylinder, Lever & LED	20
Cylinder, Fixed Lever & LED	21
Lever & LED	22
Cylinder & LED	23
Pull Handle & Cylinder	25
Pull Handle & Emergency Turn	26
Pull Handle & Turn Knob	27
Pull Handle & Privacy Indicator Emergency Turn	28
Pull Handle & Privacy Indicator Turn Knob	29
Pull Handle 8. Dual Cylinder	30

Knob/ andle	Handing	Finish
96	L	SS

For all in-filled engraving, black gloss	Engraving		
Male text B S Female symbol C T Female text D U Disabled symbol E V Push text F W Pull text G X Unisex symbol H Y No option N Miscellaneous text* P Corporate Engraving** Q			
Female symbol C T Female text D U Disabled symbol E V Push text F W Pull text G X Unisex symbol H Y No option N Miscellaneous text* P Corporate Engraving** Q * Separate charge per letter ** Separate charge per logo for all in-filled engraving, black gloss	Male symbol	Α	R
Female text D U Disabled symbol E V Push text F W Pull text G X Unisex symbol H Y No option N Miscellaneous text* P Corporate Engraving** Q **Separate charge per letter **Separate charge per logo for all in-filled engraving, black gloss	Male text	В	S
Disabled symbol E V Push text F W Pull text G X Unisex symbol H Y No option N Miscellaneous text* P Corporate Engraving** Q ** Separate charge per letter ** Separate charge per logo for all in-filled engraving, black gloss	Female symbol	C	Т
Push text F W Pull text G X Unisex symbol H Y No option N Miscellaneous text* P Corporate Engraving** Q **Separate charge per letter **Separate charge per logo for all in-filled engraving, black gloss	Female text	D	U
Pull text G X Unisex symbol H Y No option N Miscellaneous text* P Corporate Engraving** Q **Separate charge per letter **Separate charge per logo for all in-filled engraving, black gloss	Disabled symbol	Е	V
Unisex symbol H Y No option N Miscellaneous text* P Corporate Engraving** Q * Separate charge per letter ** Separate charge per logo For all in-filled engraving, black gloss	Push text	F	W
No option N Miscellaneous text* P Corporate Engraving** Q * Separate charge per letter ** Separate charge per logo for all in-filled engraving, black gloss	Pull text	G	Χ
Miscellaneous text* P Corporate Engraving** Q ** Separate charge per letter ** Separate charge per logo for all in-filled engraving, black gloss	Unisex symbol	Н	Υ
* Separate charge per letter * Separate charge per logo For all in-filled engraving, black gloss	No option	١	١
* Separate charge per letter ** Separate charge per logo For all in-filled engraving, black gloss	Miscellaneous text*		P
** Separate charge per logo For all in-filled engraving, black gloss	Corporate Engraving**	(2
	** Separate charge per logo For all in-filled engraving, blac	k glo	ss

Cylinder Snape	
Oval Cylinder – 32mm (H) x 18mm (W) Lockwood 570 Cylinders	Α
Guarded Oval Cylinder – 32mm (H) x 18mm (W) Lockwood 570 Cylinders	В
No Cylinder Function	Ν
Disabled Accessible Turn – Pentagon	Р



Lever/ H	Knob Type	
20	65	80
20*2	66	83
32	67	90
44	71	92
45	74	97
55	78	98*1
55A	79	98*2
60	79B	
	4 A U	

AS1428	3.1 Complian	t Levers
59	85	96*2
76	88*2	
77	96*1	

Hande	ed Levers	
41	53	61
D. II II	an dlac	

P1	P1*1	75*2
Handles ar otherwise	e brass unless inc	licated
*1 = Stainle	ess Steel	
*2 = Alumii	nium	

Handing	
Left Handed	L
Right Handed	R

Finish	
Stainless Steel Finishes	
Satin Stainless Steel	SS
Polished Stainless Steel	PS
Powdercoat	PC
Marine Grade	MG
Aluminium Finishes	
Natural Anodised	NT
Brass Finishes	
Polished Brass	PB

Pull Handle & Disabled Turn 42